Specification for Speaker	Page	2/9	
•		Revision No.	1.0
Model No. : KPB2415SP3-EM941-6276	: KPB2415SP3-EM941-6276	Drawing No.	KFC6276

CONTENTS

- 1. Scope
- 2. General
- 3. Electrical and Acoustic Characteristics.
- 4. Reliability Test
- 5. Measurement Block Diagram & Response curve
- 6. Structure
- 7. Dimensions
- 8. Packing
- 9. Revision

	Specification for Speaker	Page	3/9
openioanen for opeanor		Revision No.	1.0
Model No.	: KPB2415SP3-EM941-6276	Drawing No.	KFC6276

1. Scope

This specification is applied to the dynamic speaker which is used all of the electrical acoustic product.

- -- compact, rich sound
- -- applications: mobile phone, PDA, notebook computer, etc. ..

2. General

2.1 Out-Diameter : 48X30 mm
 2.2 Height : 5.5 mm
 2.3 Weight : 15 g

2.4 Operating Temperature range:
-20~+50℃ without loss of function

2.5 Store Temperature range:

-30~+60℃ without loss of function

3. Electrical and Acoustic Characteristics.

Test condition: $15 \sim 35 \,^{\circ}\mathrm{C}$, $25\% \sim 85\% \,^{\circ}\mathrm{RH}$, $860 \sim 1060 \,^{\circ}\mathrm{mbar}$

No	Items	Specification			
1	Impedance	$8~\Omega~\pm 15\%~$ (1Vrms at 2KHz)			
2	Sound Pressure Level	91 dB ± 3dB (0.1w/0.1m at 1.0;1.2;1.5;2.0kHz average)			
3	Resonance Frequency	850 Hz ± 20%			
4	Frequency Range	Fo ~20KHz			
5	Input Power	Rated 0.8 W / Max. 1 W			
6	Distortion	10% Max. at 1kHz/1Vrms			
7	Buzz and Rattle	Should not be audible buzzers, rattles when the 2.53V sine wave signal swept at frequency range.			
8	Polarity	When supplied plus D.C. voltage to (+) terminal, the cone diaphragm must move to forward.			

	Specification for Speaker	Page	4/9
openioanen for opeanor		Revision No.	1.0
Model No.	: KPB2415SP3-EM941-6276	Drawing No.	KFC6276

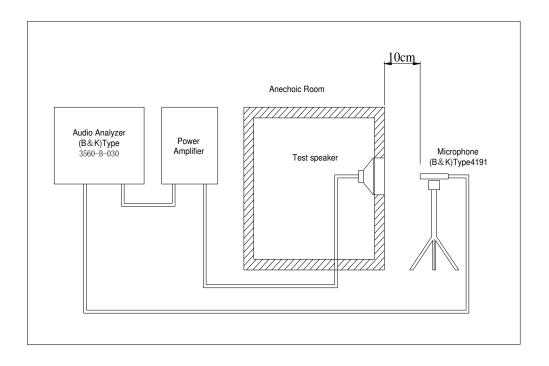
4. Reliability Test

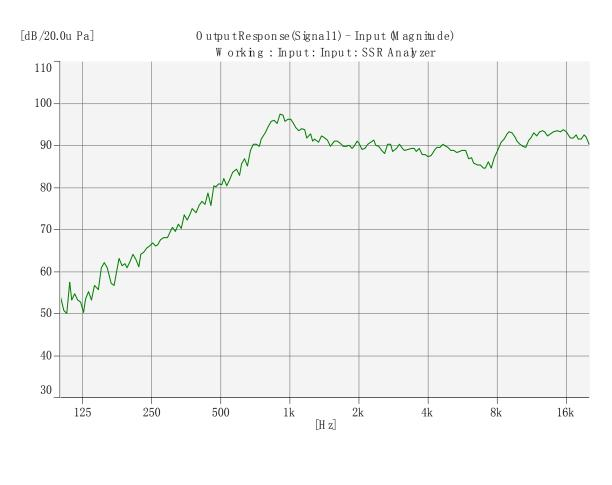
After test(1~7item), the speaker S.P.L . difference shall be within $\pm 3 dB$, and the appearance not exist any change to be harmful to normal operation (e.g. cracks,rusts,damages and especially distortion).

No	Items	Specification		
1	High Temperature Test	After being placed in a chamber with +60±3 °C for 96 hours and then being placed in natural condition for 1 hour, speaker shall be measured.		
2	Low Temperature Test	After being placed in a chamber with -30±3 ℃ for 96 hours and then being placed in natural condition for 1 hour, speaker shall be measured.		
3	Humidity Test	After being placed in a chamber with 85 to 90%R.H. at +40±2 °C for 96 hours and then being placed in natural condition for 1 hour, speaker shall be measured.		
4	Thermal Shock Test	After being placed in a chamber at +50°C for 1 hour, then speaker shall be placed in a chamber at -20°C for 1 hour(1 cycle is the below diagram). After 4 above cycles, speaker shall be measured after being placed in natural condition for 10 Sec +50°C 1 hour 1 hour		
5	Vibration Test	After being applied vibration of amplitude of 1.5mm with 10 to55Hz band of vibration frequency to each of 3 perpendicular directions for 1 hour, then placed in natural condition for 1 hour, speaker shall be measured.		
6	Drop Test	The speaker when mounted in the jig which weight 85g~100g, shall with stand 15 times random drops from a height of 1.5 meter to a concrete floor faced with 5mm thick hard wood board.and be nothing mechanical damage.		
7	Load test	After being applied loading white noise with input power 0.8W(2.53Vrms.) for 96 hours, then placed in natural condition for 1 hour, speaker shall be measured.		
8	Insulation test	When they are measured with DC 100V the insulation resistance between v.c. terminal and frame must be more than 1 $\text{M}\Omega$		

Specification for Speaker	Page	5/9
openioalien ter opeaner	Revision No.	1.0
Model No. : KPB2415SP3-EM941-6276	Drawing No.	KFC6276

5. Measurement Block Diagram & Response curve

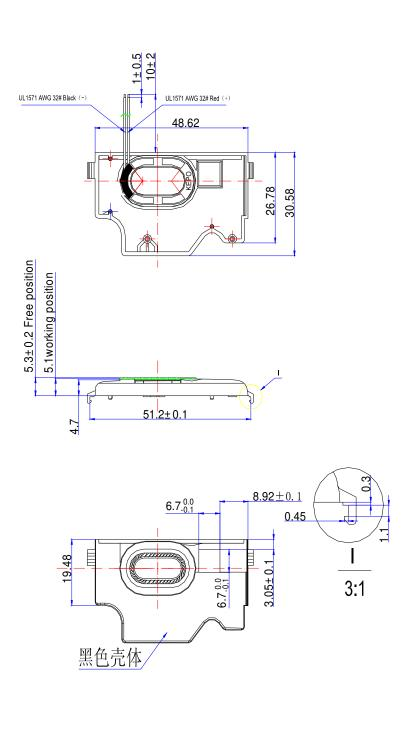




Specification for Speaker			speaker	Page	6/9
Model No. : KPB2415SP3-EM941-6276			-6276	Revision No.	1.0
		_1010 11	0270	Drawing No.	KFC6276
	1 2 3 4 5 8	9	6 7		
9	YOKE	1	SPCC		
8	Terminal	1	Epoxy PCB		
7	Gasket1	1	PE		
6	Frame	1	ABS		
5	Magnet	1	Nd-Fe-B		
4	Plate	1	SPC		
3	Voice Coil	1	Copper		
2	Diaphragm	1	PEN	pro-	2 末 仕
1	Shell	1	ABS		色壳体
No.	Part Name	Q'ty	Material	Re	marks

Specification for Speaker	Page	7/9
openioalien ter opeaker	Revision No.	1.0
Model No. : KPB2415SP3-EM941-6276	Drawing No.	KFC6276

7. Dimensions



FIRST ANGLE PROJECTION



UNIT : mm Tolerance : ± 0.2

	Specification for Speaker	Page	8/9
Model No. : VDD2415CD2_FM041_6276	Revision No.	1.0	
	: KPB2415SP3-EM941-6276	Drawing No.	KFC6276

8. Packing

Each minimum package unit of products shall be in a carton box and it shall be clearly marked with Part Number ,quantity and outgoing inspection number.

There shall be no mechanical damage on products during tsansportation and/or in storage.

	Specification for Speaker Page 9/9					
Mod	el No. : K	PB241	5SP3-EM941-6276	Revision No. Drawing No.	1.0 KFC6	
Didwing No. 14 Coz					270	
9. Revision						
Rev. No.	DATE	PAGE	DESCRIPTION			вом
1.0	2011-3-7		Primary			